Performance Evaluation of Large-scale Dynamic Systems

Emmanuelle Anceaume

IRISA / CNRS Rennes, France emmanuelle.anceaume@irisa.fr Romaric Ludinard

INRIA Rennes Bretagne-Atlantique Rennes, France romaric.ludinard@inria.fr Bruno Sericola

INRIA Rennes Bretagne-Atlantique Rennes, France bruno.sericola@inria.fr

ABSTRACT

In this paper we present an in-depth study of the dynamicity and robustness properties of large-scale distributed systems, and in particular of peer-to-peer systems. When designing such systems, two major issues need to be faced. First, population of these systems evolves continuously (nodes can join and leave the system as often as they wish without any central authority in charge of their control), and second, these systems being open, one needs to defend against the presence of malicious nodes that try to subvert the system. Given robust operations and adversarial strategies, we propose an analytical model of the local behavior of clusters, based on Markov chains. This local model provides an evaluation of the impact of malicious behaviors on the correctness of the system. Moreover, this local model is used to evaluate analytically the performance of the global system, allowing to characterize the global behavior of the system with respect to its dynamics and to the presence of malicious nodes and then to validate our approach.

1. INTRODUCTION

The adoption of peer-to-peer overlay networks as a building block for architecting Internet scale systems has firstly raised the attention of making these systems resilient to nodes-driven dynamics. This dynamics —that represents the propensity of thousands or millions of nodes to continuously join and leave the system, and which is usually called *churn*— if not efficiently managed, quickly gives rise to dropped messages and data inconsistency, and thus to an increasing latency and bandwidth due to repairing mechanisms. The other fundamental issue faced by any practical open system is the inevitable presence of malicious nodes [1, 2, 3]. Guaranteeing the liveness and safety of these systems requires their ability to self-heal or at least to self-protect against this adversity. Malicious nodes can devise complex strategies to subvert the system. In particular these attacks aimed at exhausting key resources of hosts (e.g., bandwidth, CPU processing, TCP connection resources) to diminish their capacity to provide or receive services [4]. Different approaches have been proposed to face adversarial setting, each one focusing on a particular adversary strategy. Regarding eclipse attacks, a very common technique, called constrained routing table, relies on the uniqueness and impossibility of forging nodes identifiers. It consists in selecting neighbors based on their identifiers so that all of them are close to some particular points in the identifier space [1]. Such an approach has been implemented into several overlays (e.g., [5, 6, 7]). To prevent messages from being mis-

routed or dropped, the seminal works on routing security by Castro et al. [1] and Sit and Morris [8] combine routing failure tests and redundant routing as a solution to ensure robust routing. Their approach has then been successfully implemented in different structured-based overlays (e.g., [9, 10, 11). However all these solutions assume that malicious nodes are uniformly distributed in the system. Actually, malicious nodes may concentrate their power to attack some region of the overlay [12, 13]. These targeted attacks require additional mechanisms to be tolerated or at least to be confined. Actually, it has been shown [14] that structured overlays cannot survive targeted attacks if the adversary may keep sufficiently long its malicious peers at the same position in the overlay. Indeed, once malicious peers have succeeded in sitting in a focused region of the overlay, they can progressively gain the quorum within this region by simply waiting for honest peers to leave their position, leading to the progressive isolation of honest peers. The two fundamental properties that prevent peers isolation are the guarantee that the distribution of peers identifiers is random, and that peers cannot stay forever at the same position in the system [12].

In the present work, we present an in-depth study of the dynamic and robustness aspects of large-scale distributed systems. We investigate adversarial strategies that aim at isolating honest nodes in cluster-based overlays. We propose an analytical model of the local behavior of clusters, based on Markov chains. This local model provides an evaluation of the power of malicious behaviors. We use this local model to evaluate analytically the performance of the global system, allowing to characterize the global behavior of the system with respect to its dynamics and to the presence of malicious nodes and then to validate our approach. Our analysis shows that i) by gathering nodes in clusters, ii) by preventing nodes to stay infinitely long at the same position in the overlay and iii) by introducing randomness in the operations of the overlay, the impact of the adversary on the cluster correctness is very limited. In particular we show that the adversary has no incentive to trigger topological operations on the system which confines its impact on particular regions of the system.

The current work extends the study done in [13], where the focus was placed on the local behavior of a cluster rather than on the global behavior of the system as done in the present work. Specifically, [13] studies according to different levels of adversity in the cluster, the impact of randomized operations on the time spent by a cluster in safe and corrupted states, and on the proportion of clusters that split or merge in a safe or corrupted state. The main lessons drawn from that study is that a small amount of randomization is sufficient to defend against malicious nodes, even when they collude together to increase their power. This result is interesting because it notably decreases the complexity of the overlay operations.

The remainder of this paper is as follows: In Section 2, we briefly present the main features of structured based overlays. In Section 3 we present an analytical model of the local behavior of a cluster based on Markov chains. Section 4 uses this model to evaluate the performance of the global overlay. This analysis is applied to a large scale dynamic system presented in Section 5. Section 6 concludes.

2. CLUSTER-BASED SYSTEMS

2.1 Self-organization of Nodes

We consider a dynamic system populated by a large collection of nodes in which each node is assigned a unique and permanent random identifier from an m-bit identifier space. Node identifiers (simply denoted ids in the following) are derived by applying some standard strong cryptographic hash function on nodes intrinsic characteristics. The value of m(160 for the standard SHA1 hash function) is chosen to be large enough to make the probability of identifiers collision negligible. Each application-specific object, or data-item, of the system is assigned a unique identifier, called key, selected from the same m-bit identifier space. Each node p owns a fraction of all the data items of the system. The system is subject to churn, which is classically defined as the rate of turnover of nodes in the system [15]. For scalability reasons, each node locally knows only a small set of nodes existing within the system. This set is typically called the node's local view or the node's neighborhood. The particular algorithm used by nodes to build their local view and to route messages induces the resulting overlay topology. Structured overlays (also called Distributed Hash Tables (DHTs)) build their topology according to structured graphs (e.g., hypercube, torus). Specifically, nodes self-organize within the structured graph according to a distance function D based on their ids, plus possibly other criteria such as geographical distance. Finally, the mapping between nodes and data derives from the same distance function D.

In cluster-based overlays, clusters of nodes substitute for nodes at the vertices of the structured graph. Each vertex of the structured graph is composed of a set or *cluster* of nodes. Clusters in the overlay are uniquely identified. Cluster size s evolves according to join and leave events. However for robustness and scalability reasons, s is both lower and upper bounded. The lower bound S_{\min} satisfies some constraint based on the assumed failure model, while the upper bound S_{max} is typically in $\mathcal{O}(\log N)$ where N is the current number of nodes in the overlay. Nodes join the clusters according to distance D. For instance in PeerCube [10], p joins the (unique) cluster whose identifier is a prefix of p's identifier. Once a cluster size exceeds S_{\max} , this cluster splits into two smaller clusters, each one populated with the nodes that are closer to each other according to distance D. Nodes can freely leave their cluster. Once a cluster undershoots its minimal size S_{\min} , this cluster merges with the closest cluster in its neighborhood.

In the following we assume that join and leave events have an equal chance to occur in any cluster.

2.2 Malicious Behaviors

We assume the presence of malicious nodes (also called Byzantine nodes in the distributed computing community) that try to subvert the whole system by exhibiting undesirable behaviors [8, 16]. In our context this amount to devising strategies to take the control of clusters so that all the queries that go through these controlled clusters can be deviated toward malicious nodes (this refers to eclipse attacks [1, 8]), and all the data objects stored at these clusters can be manipulated. They can magnify their impact by colluding and coordinating their behavior. We model these strategies through a strong adversary that controls these malicious peers. A strong adversary is an adversary allowed to deviate arbitrarily far from the protocol specification. We assume that the adversary has large but bounded resources in that it cannot control more than a fraction μ (0 < μ < 1) of malicious nodes in the whole network. Note that in the following we make a difference between the whole system and the overlay. The system \mathcal{U} encompasses all the nodes that at some point may participate to the overlay (i.e, \mathcal{U} contains up to 2^m nodes), while the overlay $\mathcal N$ contains at any time the subset of participating nodes (i.e, \mathcal{N} size is equal to $N \leq 2^m$). Thus, while μ represents the assumed fraction of malicious nodes in U, the goal of the adversary is to populate the overlay with a larger fraction of malicious nodes in order to subvert its correct functioning. Finally, a node which always follows the prescribed protocols is said to be honest. Note that honest nodes cannot a priori distinguish honest nodes from malicious ones.

2.3 Operations of the Overlay

From the application point of view, two key operations are provided by the system: the join operation that enables a node to join the closest cluster in the system to itself according to distance D, and the leave operation, indicating that some node leaves its cluster. Note that other operations are also provided to the application (e.g., the lookup(k)) operation that enables a node to search for key k, and the put(x)operation, which allows it to insert data x in the system), however they have no impact on the dynamic of the system and a minor one on its robustness. Thus we only concentrate on analyzing and evaluating the dynamics and robustness of the system through the join and leave operations. Now, from the topology structure point of view, two operations may result in a topology modification and thus must be taken into account to evaluate the dynamics of the system, namely the split and the merge operations. When the size of a cluster exceeds S_{max} , this cluster splits into two new clusters, and when the size of a cluster goes below S_{\min} , this cluster merges with other clusters to guarantee the cluster resiliency. Note that for robustness reasons, a cluster may have to temporarily exceed its maximal size S_{\max} before being able to split into two new clusters. This guarantees that resiliency of both new clusters is met, i.e., both clusters sizes are at least equal to S_{\min} . For the time being, we do not need to go further into the details of these operations, however Section 5 will precise them.

3. MODELING THE CLUSTER BEHAVIOUR

We model the effect of join and leave events in a cluster using a homogeneous discrete-time Markov chain denoted by $X = \{X_n, n \geq 0\}$. Markov chain X represents the evolution of the number of honest and malicious nodes in

the cluster. The impact of malicious nodes on the cluster correctness is application dependent. For instance a necessary and sufficient condition to prevent agreement among a set of nodes is that strictly more than a third of the population set is malicious [17]. In this Section, the conditions under which cluster correctness holds are lumped in predicate ${\tt correct}$. This predicate will be explicit in Section 5 where the application is described. Thus we define the state of a cluster as ${\tt safe}$ if predicate ${\tt correct}$ holds, while it is defined as ${\tt attacked}$ otherwise. Markov chain ${\tt X}$ alternates between the set of all the ${\tt safe}$ states, denoted by ${\tt S}$, and the set of all the ${\tt attacked}$ states, denoted by ${\tt A}$, until entering the ${\tt absorbing}$ state (${\tt cf}$. Figure 1).

This state, denoted by a, represents the logical disappearance of a cluster from the graph. This occurs when the cluster either splits into two smaller clusters (i.e., it has reached its maximal size $S_{\rm max}$) or merges with its closest neighbor (i.e., it has reached its minimal size $S_{\rm min}$).

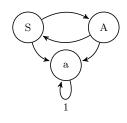


Figure 1: Aggregated view of Markov chain X.

The transition matrix of

X, denoted by P, is partitioned with respect to the decomposition of the state space $\Omega=S\cup A\cup a$

$$P = \left(\begin{array}{ccc} P_S & P_{SA} & P_{Sa} \\ P_{AS} & P_A & P_{Aa} \\ 0 & 0 & 1 \end{array} \right)$$

where P_{UV} is the sub-matrix of dimension $|U| \times |V|$ containing the transitions from states of U to states of V, with $U, V \in \{S, A, a\}$. We simply write P_U for P_{UU} . In the same way, the initial probability distribution α is partitioned by writing $\alpha = (\alpha_S \ \alpha_A \ \alpha_a)$, where $\alpha_a = 0$ and the sub-vector α_U contains the initial probabilities of states $U \in \{S, A\}$.

4. MODELING THE OVERLAY NETWORK

4.1 Notations

We consider an overlay populated with n clusters denoted by $\mathcal{D}_1,\ldots,\mathcal{D}_n$ and subject to join and leave events. Each cluster \mathcal{D}_i implements the same join, leave, split and merge operations. We assume that join and leave events are uniformly distributed throughout the overlay. Specifically, when a join or leave event occurs in the overlay it affects cluster \mathcal{D}_i with probability $p_i = 1/n$. Thus we consider, for $n \geq 1$, n Markov chains $X^{(1)},\ldots,X^{(n)}$ identical to X, i.e., with the same state space Ω , the same transition probability matrix P and the same initial probability distribution α . However these chains are not independent since, at each instant, only one Markov chain, chosen with probability 1/n, is allowed to make a transition.

We denote by $N_S^{(n)}(m)$ and $N_A^{(n)}(m)$ the respective number of safe and polluted clusters just after the m-th join or leave event, *i.e.*, the respective number of Markov chains that are in set S and in set A at instant m. More formally, these random variables are defined, for $m \geq 0$, by

$$N_S^{(n)}(m) = \sum_{h=1}^n 1_{\{X_m^{(h)} \in S\}}$$
 and $N_A^{(n)}(m) = \sum_{h=1}^n 1_{\{X_m^{(h)} \in A\}}$,

where notation $1_{\{A\}}$ represents the indicator function, which is equal to 1 if condition A is true and 0 otherwise. We denote by $\mathbbm{1}_S$ (resp. $\mathbbm{1}_A$) the column vector of dimension $|S \cup A|$ whose ith entry is equal to 1 (resp. 0) if $i \in S$ and 0 (resp. 1) if $i \in A$. We denote by T the sub-matrix of P containing the transitions between the states of $S \cup A$, i.e., the matrix obtained from P by removing the row and the column corresponding to the absorbing state a. The dimension of T is thus $|S \cup A|$. Finally, we define $\alpha_T = (\alpha_S \ \alpha_A)$. In [13], we studied the expectations of both random variables $N_S^{(n)}(m)$ and $N_A^{(n)}(m)$. In what follows we focus on their joint distribution.

4.2 Focus on the First Topological Change

We study the evolution of the n Markov chains in the set of safe states and in the set of polluted states at time m respectively when none of the n Markov chains are absorbed at time m.

For $v=0,\ldots,n,$ we are interested in the probability $p_v^{(n)}(m)$ defined by

$$p_v^{(n)}(m) = \mathbb{P}\{N_S^{(n)}(m) = n - v, N_A^{(n)}(m) = v\},\$$

which represents the probability that v Markov chains are in polluted states at time m and none of the n Markov chains are absorbed at time m.

For every $m \geq 0$ and $\ell \geq 1$, we define the set $S_{m,\ell}$ as

$$S_{m,\ell} = \{ \underline{m} = (m_1, \dots, m_\ell) \in \mathbb{N}^\ell \mid m_1 + \dots + m_\ell = m \}.$$

The probability $p_v^{(n)}(m)$ is given by the following theorem where, as usual, we take as convention that an empty product is equal to 1. We introduce the notation

$$q_S(k) = \mathbb{P}\{X_k \in S\} = \alpha_T T^k \mathbb{1}_S$$

and

$$q_A(k) = \mathbb{P}\{X_k \in A\} = \alpha_T T^k \mathbb{1}_A.$$

Theorem 1. For every $m \ge 0$ and v = 0, ..., n, we have

$$p_v^{(n)}(m) = \binom{n}{v} \frac{1}{n^m} \sum_{m \in S_m, n} \frac{m!}{m_1! \cdots m_n!} \prod_{r=1}^v q_A(m_r) \prod_{r=v+1}^n q_S(m_r).$$
 (1)

PROOF. We introduce the set $H = \{1, ..., n\}$ and, for v = 0, ..., n, the set H(v) of all subsets of H with v elements, *i.e.*

$$H(v) = \{C \subseteq H \mid |C| = v\}.$$

It is easily checked that $|H(v)| = \binom{n}{v}$. With this notation,

$$p_v^{(n)}(m) = \sum_{C \in H(v)} \mathbb{P}\{X_m^{(r)} \in A \ \forall r \in C, X_m^{(r)} \in S \ \forall r \in H \backslash C\}.$$

The probability mass distribution, used to choose at each instant the Markov chain that has to do a transition, being uniform, all the probabilities in the above sum are equal. We thus have, by taking $C = \{1, \dots, v\}$ and using Theorem

1 of [18].

$$\begin{split} p_v^{(n)}(m) \\ &= \binom{n}{v} \mathbb{P}\{X_m^{(1)} \in A, ..., X_m^{(v)} \in A, X_m^{(v+1)} \in S, ..., X_m^{(n)} \in S\} \end{split}$$

$$= \binom{n}{v} \frac{1}{n^m} \sum_{m \in S_{m,n}} \frac{m!}{m_1! \cdots m_n!} \prod_{r=1}^v q_A(m_r) \prod_{r=v+1}^n q_S(m_r),$$

which completes the proof. \Box

Theorem 2 gives a recurrence relation to compute the probabilities $p_v^{(n)}(m)$ with a polynomial complexity.

Theorem 2. For every v = 0, ..., n - 1, we have

$$p_v^{(n)}(m)$$

$$= \frac{n}{n-v} \sum_{\ell=0}^{m} {m \choose \ell} \left(\frac{1}{n}\right)^{\ell} \left(1 - \frac{1}{n}\right)^{m-\ell} q_S(\ell) p_v^{(n-1)}(m-\ell),$$

and, for v = n

$$p_n^{(n)}(m) = \sum_{\ell=0}^m \binom{m}{\ell} \left(\frac{1}{n}\right)^\ell \left(1 - \frac{1}{n}\right)^{m-\ell} q_A(\ell) p_{n-1}^{(n-1)}(m-\ell).$$

PROOF. Extracting in the sum (1) the index m_n , renaming it ℓ and using Theorem 1 for integers n-1 and $m-\ell$, we get, for $v = 0, \ldots, n-1$,

$$\begin{split} p_v^{(n)}(m) &= \binom{n}{v} \frac{1}{n^m} \sum_{\ell=0}^m \binom{m}{\ell} q_S(\ell) \\ &\times \sum_{\underline{m} \in S_{m-\ell, n-1}} \frac{(m-\ell)!}{m_1! \cdots m_{n-1}!} \prod_{r=1}^v q_A(m_r) \prod_{r=v+1}^{n-1} q_S(m_r) \\ &= \binom{n}{v} \frac{1}{n^m} \sum_{\ell=0}^m \binom{m}{\ell} q_S(\ell) \frac{(n-1)^{m-\ell}}{\binom{n-1}{v}} p_v^{(n-1)}(m-\ell) \\ &= \frac{n}{n-v} \sum_{r=0}^m \binom{m}{\ell} \left(\frac{1}{n}\right)^\ell \left(1 - \frac{1}{n}\right)^{m-\ell} q_S(\ell) p_v^{(n-1)}(m-\ell). \end{split}$$

The second part of the proof is obtained similarly. \square

Let Θ_n be the first instant at which one of the *n* Markov chains $X^{(1)}, \dots, X^{(n)}$ gets absorbed. This random variable

$$\Theta_n = \inf\{m \ge 0 \mid \exists r \text{ such that } X_m^{(r)} = a\}.$$

The random variable Θ_n has been studied in [18]. In particular we have shown that its distribution is given for every $k \geq 0$ and $u = 1, \ldots, n-1$ by

$$\mathbb{P}\{\Theta_n > k\} = \sum_{\ell=0}^k \binom{k}{\ell} \left(\frac{u}{n}\right)^\ell \left(1 - \frac{u}{n}\right)^{k-\ell} \\
\times \mathbb{P}\{\Theta_u > \ell\} \mathbb{P}\{\Theta_{n-u} > k - \ell\}.$$

By taking $n = 2^m$ and $u = 2^{m-1}$, we have

$$\mathbb{P}\{\Theta_{2^m} > k\} = \frac{1}{2^k} \sum_{\ell=0}^k \binom{k}{\ell} \mathbb{P}\{\Theta_{2^{m-1}} > \ell\} \mathbb{P}\{\Theta_{2^{m-1}} > k - \ell\}.$$
(2)

Relation (2) is particularly interesting for very large values of n. Indeed, the complexity for the computation of the distribution and the expectation of Θ_n is in $O(\log_2 n)$. Note also that this relation can be split into 2 identical sums plus the central term corresponding to $\ell = k/2$ when k is even.

We study here the expected number of Markov chains which are in a safe state and in an attacked state at time mrespectively when none of the n Markov chains are absorbed at time m.

The quantity $E(N_S^{(n)}(m)1_{\{\Theta_n>m\}})$ is the expected number of Markov chains that are in a safe state at time m, for $\Theta_n > m$. In the same way, we define the expected value $E(N_A^{(n)}(m)1_{\{\Theta_n>m\}})$ for attacked states. Remark that, for every $v=0,\ldots,n$, we have

$$(N_S^{(n)}(m) = v, N_A^{(n)}(m) = n - v) \Leftrightarrow (N_S^{(n)}(m) = v, \Theta_n > m).$$

Using this remark, we obtain the following result.

Theorem 3. For every $m \geq 0$, we have

$$E(N_S^{(n)}(m)1_{\{\Theta_n > m\}})$$

$$= n \sum_{\ell=0}^{m} {m \choose \ell} \left(\frac{1}{n}\right)^{\ell} \left(1 - \frac{1}{n}\right)^{m-\ell} q_S(\ell) \mathbb{P}\{\Theta_{n-1} > m - \ell\}.$$
(3)

$$E(N_A^{(n)}(m)1_{\{\Theta_n > m\}})$$

$$= n \sum_{\ell=0}^m {m \choose \ell} \left(\frac{1}{n}\right)^\ell \left(1 - \frac{1}{n}\right)^{m-\ell} q_A(\ell) \mathbb{P}\{\Theta_{n-1} > m - \ell\}.$$

PROOF. From the previous remark, we get

$$E(N_S^{(n)}(m)1_{\{\Theta_n > m\}}) = \sum_{v=1}^n v \mathbb{P}\{N_S^{(n)}(m) = v, \Theta_n > m\}$$

$$= \sum_{v=1}^n v p_{n-v}^{(n)}(m)$$

$$= \sum_{v=1}^{n-1} (n-v) p_v^{(n)}(m).$$

Using the first relation of Theorem 2, this leads to

$$E(N_S^{(n)}(m)1_{\{\Theta_n > m\}})$$

$$= n \sum_{l=0}^{m} {m \choose \ell} \left(\frac{1}{n}\right)^{\ell} \left(1 - \frac{1}{n}\right)^{m-\ell} q_S(\ell) \sum_{l=0}^{n-1} p_v^{(n-1)}(m-\ell).$$

Since

$$\sum_{v=0}^{n-1} p_v^{(n-1)}(m-\ell)$$

$$= \sum_{v=0}^{n-1} \mathbb{P}\{\Theta_{n-1} > m-\ell, N_S^{(n)}(m-\ell) = n-1-v\}$$

$$= \mathbb{P}\{\Theta_{n-1} > m-\ell\},$$

we get the desired result. Relation (4) is obtained using the same lines.

It has been shown in [18] that for all $k \geq 0$

$$\lim_{n \to \infty} \mathbb{P}\{\Theta_n > k\} = (\alpha_T T \mathbb{1})^k$$

where 1 is the column vector containing only ones with appropriate dimension determined by the context. Using this result and Relations (3) and (4) we get

$$\lim_{n \to \infty} \frac{E(N_S^{(n)}(m)1_{\{\Theta_n > m\}})}{n} = q_S(0)(\alpha_T T \mathbb{1})^m = \alpha_S \mathbb{1}(\alpha_T T \mathbb{1})^m$$

$$\lim_{n \to \infty} \frac{E(N_A^{(n)}(m)1_{\{\Theta_n > m\}})}{n} = q_A(0)(\alpha_T T \mathbb{1})^m = \alpha_A \mathbb{1}(\alpha_T T \mathbb{1})^m.$$

5. APPLICATION

Internet growth in recent years has motivated an increasing research in peer-to-peer systems to implement different applications such as file sharing, large scale distribution of data, streaming, and video-on-demand. All these applications share in common large data and the necessity of durable access to them. Implementing these applications over a peer-to-peer system allows to potentially benefit from the very large storage space globally provided by the many unused or idle machines connected to the network. This has led for the last few years to the deployment of a rich number of large scale storage architectures. Typically, reliable storage amounts to replicating data sufficiently enough so that despite adversarial behaviors replicas are still reachable. Given the specificities of the P2P paradigm, the replication schema must guarantee a low message overhead (one cannot afford to store many copies of very large original data), and low bandwidth requirements (upon unpredictable join and leave of nodes it is eventually necessary to recreate new copies of the data to keep a certain number of replicas). Rateless erasure coding [19, 20, 21] (also called Fountain coding) meets these constraints. Specifically, an object is divided into k equal size fragments, and recoded into a potentially unlimited number of independent check blocks. Fundamental property of erasure coding is that one may recover an initial object by collecting k' distinct check blocks generated by different sources, with $k' = k(1 + \epsilon)$ with ϵ arbitrarily small.

We propose to take advantage of cluster-based overlays to store these check blocks. Specifically, each of these pieces of data is assigned a unique identifier, called key, selected from the same m-bit identifier space as nodes one (cf. Section 2). Each piece of data o is then disseminated to the cluster \mathcal{D}_i whose label is closer to o key. To take advantage of the natural redundancy present in each cluster while efficiently handling the churn of the system, the population of each cluster is organized into two sets: the core set and the spare set. Members of the core set are primarily responsible for handling messages routing, and clusters operations. Management of the core set is such that its size is maintained to constant S_{\min} . This constant is defined according to the assumed proportion of malicious nodes in the system. Spare members are the complement number of nodes in the cluster. Size s of the spare set is such that $0 \le s \le S_{\text{max}} - S_{\text{min}}$. For scalability reasons, S_{max} is in $\mathcal{O}(\log N)$ where N is the current number of nodes in the overlay. In contrast to core members, spare members are not involved in any of the overlay operations, however they are in charge of data storage. To handle malicious behaviors, robust join, leave, split and merge operations are designed as detailed in Section 5.1.

In addition to robust operations, we propose to limit the lifetime of node identifiers and to randomize their computation. This is achieved by adding an incarnation number t_0 to the fields that appear in the node certificate (certificates are acquired at trustworthy Certification Authorities (CAs)), and by hashing this certificate to generate the initial node identifier id^0 . The incarnation number limits the lifetime of identifiers and thus the position of the nodes in the overlay. The current incarnation k of any node p can be computed as $k = [(t - t_0)/\ell]$, where t is the current time, and ℓ is the length of the lifetime of each node incarnation. Thus, the k^{th} incarnation of node p expires when its local clock reads $t_0 + k\ell$. At this time p must rejoin the system using its $(k+1)^{th}$ incarnation. By the properties of hash functions, this guarantees that nodes are regularly pushed toward unpredictable and random positions of the overlay. At any time, any node can check the validity of the identifier of any other node q in the system, by simply calculating the current incarnation k of q and generating the corresponding identifier. This leads to the following property.

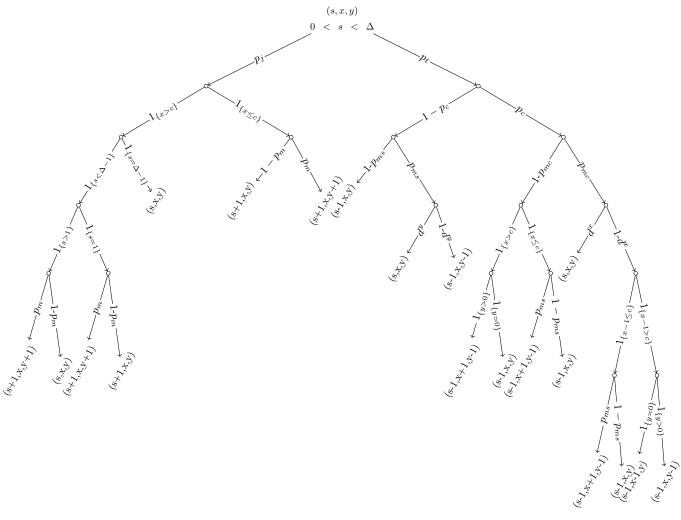
Property 1 (LIMITED SOJOURN TIME). Let \mathcal{D}_i be some cluster of the system and p some peer in the overlay. Then q belongs to \mathcal{D}_i at time t if and only if id_q matches the label of \mathcal{D}_i according to distance D (we say that q is valid for \mathcal{D}_i).

5.1 Robust Operations

To protect the system against the presence of malicious nodes in the overlay, we propose to take advantage of nodes role separation at cluster level to design robust operations. Briefly, the join operation is designed so that brute force denial of service attacks are discouraged. The Leave operation impedes the adversary from predicting what is going to be the composition of the core set after a given sequence of join and leave events triggered by its malicious nodes. Finally, as both merge and split operations induce topological changes in the overlay, and more importantly may have an influence on the subset of the identifier space the adversary may gain control over¹, these operations have been designed so that the adversary has, in expectation, no interest to trigger them. Specifically, these four operations make up the overlay protocol and are specified as follows

- join(p): when a node p joins the system, it joins the spare set of the closest cluster in the system (according to distance D). Core members of this cluster update their spare view to reflect p's insertion (note that the spare view update does not need to be tightly synchronized at all core members).
- leave(p): When a node p leaves a cluster either p belongs to the spare set or to the core set. In the former case, core members simply update their spare view to reflect p's departure, while in the latter case, the core view maintenance procedure is triggered. This procedure consists in replacing p with one node randomly chosen from the spare set.
- split(\(\mathcal{D}_i\)): when a cluster \(\mathcal{D}_i\) has reached the conditions to split into two smaller clusters \(\mathcal{D}_j\) and \(\mathcal{D}_k\), core sets of both \(\mathcal{D}_j\) and \(\mathcal{D}_k\) are built. Priority is given

¹Indeed, a merge operation doubles the subset of the identifier space a cluster is responsible for, while a split operation divides it per two.



Probabilities	Value	Meaning of the probability
μ		ratio of Byzantine peers in the universe \mathcal{U}
S_{\max}		maximal size of a cluster
S_{\min}		size of the core set of a cluster (S_{\min} is a system parameter)
Δ	$S_{\max} - S_{\min}$	·
s		current size of the spare set
x		number of malicious peers in the core set
y		number of malicious peers in the core set
d		probability that the lifetime of a given peer identifier
		has not expired (per unit of time)
p_j (resp. p_ℓ)	1/2	join (resp. leave) event probability
p_c	$S_{\min}/(S_{\min}+s)$	probability for a peer to belong to the cluster core set
p_m	μ	probability that the joined peer is malicious
p_{mc}	x/S_{\min}	probability for a core member to be malicious
p_{ms}	y/s	probability for a spare member to be malicious
$1-d^x$		probability that Property 1 is satisfied in the core set
		during one unit of time
$1-d^y$		probability that Property 1 is satisfied in the spare set
		during one unit of time
$1_{\{A\}}$	1 if condition A is true, 0 otherwise	represents the indicator function

Figure 2: Transition diagram for the computation of the transition probability matrix P.

to core members of \mathcal{D}_i and completion is done with randomly chosen spares in \mathcal{D}_i . This random choice is handled through a Byzantine-tolerant consensus run among core members of \mathcal{D}_i . Spares members of \mathcal{D}_j (resp. \mathcal{D}_k) are populated with the remaining spares members of \mathcal{D}_i that are closer to \mathcal{D}_j than to \mathcal{D}_k (resp. closer to \mathcal{D}_k than to \mathcal{D}_j).

merge(\mathcal{D}_j, \mathcal{D}_k): when some cluster \mathcal{D}_j has reached the conditions to merge (i.e., its spare set is empty), it merges with the closest cluster \mathcal{D}_k to \mathcal{D}_j. The created cluster \mathcal{D}_i is composed by a core set whose members are the core set members of \mathcal{D}_k and by a spare set whose members are the union of the spare members of \mathcal{D}_k and the core set members of \mathcal{D}_j.

5.2 Specification of the Adversarial Behavior

Based on the operations described here above, we investigate how malicious nodes could proceed to compromise clusters correctness. Correctness of any cluster \mathcal{D}_i is jeopardized as soon as \mathcal{D}_i core set is populated by more than a quorum c of malicious nodes where $c = \lfloor (S_{\min} - 1)/3 \rfloor$.

As a consequence of assigning an initial unique random node id to nodes and of periodically pushing them to random regions in the overlay, the strategy of the adversary to increase the global representation of malicious identifiers is a combination of the following two actions

- maximizing the number of malicious nodes that sit in the whole overlay, and
- minimizing the likelihood that any attacked cluster D_i switches back to a safe state.

Note that there is a trade-off between these two strategies. Indeed, while in the former case, the adversary aims at triggering as many join operations as possible for its malicious nodes to be present into the clusters, in the latter case, the adversary has no interest to let clusters grow in such a way that these clusters will undergo a split operation (cf. Section 5.1). Indeed, the outcome of a split operation cannot increase the subset of identifiers space the adversary has gained control over—at best, it keeps it the same. Thus when an attacked cluster \mathcal{D}_i is close to split, the adversary does not trigger anymore malicious join operations that would lead malicious nodes to join \mathcal{D}_i , and prevents honest nodes from joining \mathcal{D}_i whenever the size s of the spare set satisfies s > 1. This guarantees that \mathcal{D}_i will not grow because of honest peers, while minimizing the likelihood that \mathcal{D}_i undergoes a merge operation as well. The reason is that by construction of the merge operation (cf. Section 5.1), when \mathcal{D}_i triggers a merge operation with its closest neighbor then all the members of \mathcal{D}_i are pushed to the spare set of the new created cluster which clearly deters the adversary from triggering merge operations. This leads to the following rule

Rule 1 (Adversarial Join Strategy). Let \mathcal{D}_i be a cluster such that at time t its core set contains $\ell > c$ valid malicious nodes. Any join event issued by node q and received at \mathcal{D}_i at time t is discarded if (q is honest and s > 1) or $(s = S_{\max} - S_{\min} - 1)$.

To summarize, the strategy of the adversary is to maximize the whole subset of the identifiers space it has gained

control over. This is achieved by first never asking its malicious peers to leave their cluster except if Property 1 does not hold, and second by having the maximal number of malicious peers join the system except if Rule 1 holds.

5.3 Modeling the Evolution of the Cluster

We can now instantiate Markov chain $X = \{X_n, n \ge 0\}$ (introduced in Section 3), with the specificities of our application context. Specifically, for $n \geq 1$, the event $X_n =$ (s, x, y) represents the state of a cluster after the *n*-th transition (i.e., the n-th join or leave event), so that the size of the spare set is equal to s, the number of malicious peers in the core set is equal to x and the number of malicious peers in the spare set is equal to y. The state space Ω of X is defined by $\Omega = \{(s, x, y) \mid 0 \le s \le \Delta, \ 0 \le x \le S_{\min}, \ 0 \le y \le s\},$ where $\Delta = S_{\max} - S_{\min}$. Predicate correct holds iff $x \le c$. The subset of safe states S is defined by $S = \{(s, x, y) \mid 0 < s\}$ $s < \Delta$, $0 \le x \le c$, $0 \le y \le s$, while the subset of attacked $x \leq S_{\min}, \ 0 \leq y \leq s$. Computation of transition matrix P is illustrated in Figure 2. In this tree, each edge is labelled by a probability and each leaf represents the state of the cluster. This figure shows all the states that can be reached from state (s, x, y) and the corresponding transition probabilities. Transition probabilities depend on i) the type of event that occurs (join or leave event from the core or the spare set), ii) the type of nodes involved in this operation (honest or malicious), and iii) the ratio of malicious nodes already present in the core set. The probability associated with each one of these states is obtained by summing the products of the probabilities discovered along each path starting from the root to the leaf corresponding to the target state. For instance, the branch on the very right of the tree corresponds to the situation in which cluster \mathcal{D}_i is attacked and one of its malicious core member p is no more valid. By Property 1, p leaves \mathcal{D}_i , however as \mathcal{D}_i is attacked, the adversary bias the core management procedure by replacing p with another malicious peer from \mathcal{D}_i spare set. State (s-1, x, y-1) is reached.

Modeling and computation of Property 1 is as follows. Let d be the probability (per unit of time) that the limited lifetime of some peer p has not expired. Hence d is homogeneous to a frequency, and $d \times \Delta t$ represents the probability that the lifetime of a given peer identifier has not expired during Δt units of time. Then the probability that for all the peers belonging to a set of size z Property 1 holds is equal to d^z .

5.4 Initial Distributions

In the experiments conducted for this work, we consider two initial probability distributions. The first one, denoted by $\alpha^{(1)}$, is such that the cluster starts from a median size and from a failure free state. Namely,

$$\alpha_{(s,x,y)}^{(1)} = \left\{ \begin{array}{ll} 1 & \text{if } (s,x,y) = (\frac{\Delta}{2},0,0) \\ 0 & \text{otherwise.} \end{array} \right.$$

The second probability distribution, denoted by $\alpha^{(2)}$, is such that the cluster starts from a median size and the number of malicious nodes in both the core and spare sets follow a binomial distribution. We have

$$\alpha_{(s,x,y)}^{(2)} = \begin{cases} \binom{\mathbf{S}_{\min}}{\mathbf{x}} \mu^x (1-\mu)^{\mathbf{S}_{\min}-\mathbf{x}} \binom{s}{y} \mu^y (1-\mu)^{s-y} \\ & \text{for } (\frac{\Delta}{2}, x, y) \in S \cup A \\ 0 & \text{otherwise.} \end{cases}$$

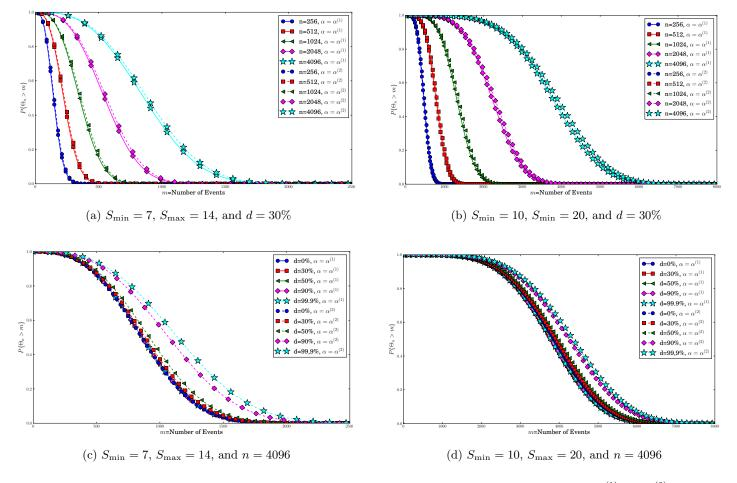


Figure 3: $\mathbb{P}\{\Theta_n > m\}$ (Relation (2)) as a function of m, n, d and for the two initial distributions $\alpha^{(1)}$ and $\alpha^{(2)}$

5.5 Experimental Results

In the remaining of this Section, experiments are conducted with a proportion $\mu=25\%$ of malicious nodes in the system (cf. Section 2), a core set size $S_{\min} \in \{7,10\}$, a maximal cluster size $S_{\max} \in \{14,20\}$, and a number n of clusters $\in \{256,\ldots,4096\}$. Regarding the sojourn time d of nodes, it varies from 0% (nodes have to leave when they are asked to do so) to 99.9% (nodes can stay almost infinitely long at the same position in the system, even if they receive a request to leave).

We first show in Figure 3 the distribution of the first instant at which one of the n Markov chains gets absorbed as a function of m, for different values of n, and starting from different initial states. In Figure 3(a), $S_{\min} = 7$ and $S_{\max} = 14$, which gives a number N of nodes in the system varying in [1792,57344], while in Figure 3(b), $S_{\min} = 10$ and $S_{\max} = 20$ leading to $N \in [2560,81920]$. In both Figures 3(a) and 3(b), the distribution of Θ_n is plotted for the two initial distributions $\alpha^{(1)}$ and $\alpha^{(2)}$ and the sojourn time d of nodes is set to 30%. As expected, the total number m of join and leave events that need to be triggered before the first cluster splits or merges increases with the size of the system. This is easily explained by the fact that events are uniformly distributed over the clusters and thus the probability for an event to reach a particular cluster decreases as

the system size grows. The second observation concerns the very low impact of the initial probability distribution on the distribution of Θ_n . This result, while intuitively surprising, is justified by the fact that d is relatively small (d = 30%)which prevents malicious nodes from staving infinitely long in the same cluster. Consequently, the natural churn of the system overpasses the influence of malicious nodes. Finally, by comparing both Figures 3(a) and 3(b), we observe that a small increase in Δ (i.e., from $\Delta = 7$ to $\Delta = 10$) significantly augments the first instant at which the first topological change occurs (i.e., a split or merge operation), which is very interesting because it provides a trade-off between the cost implied by the management of core sets and the one implied by topological operations. A deeper investigation into the influence of the initial distribution α on the distribution of Θ_n is shown in Figures 3(c) and 3(d). The first remark is that for $\alpha = \alpha^{(1)}$ all the curves obtained for the different values of d coincide, meaning that even if malicious nodes may take advantage of longer sojourn times in the same cluster, it takes too much time for them to successfully attack the cluster (due to the design of the robust join and leave operations), and thus they cannot prevent the cluster from splitting and/or merging in response to the natural churn of the system (cf. Section 5.1). Now for $\alpha = \alpha^{(2)}$, the impact of d on the distribution of $\Theta(n)$ is

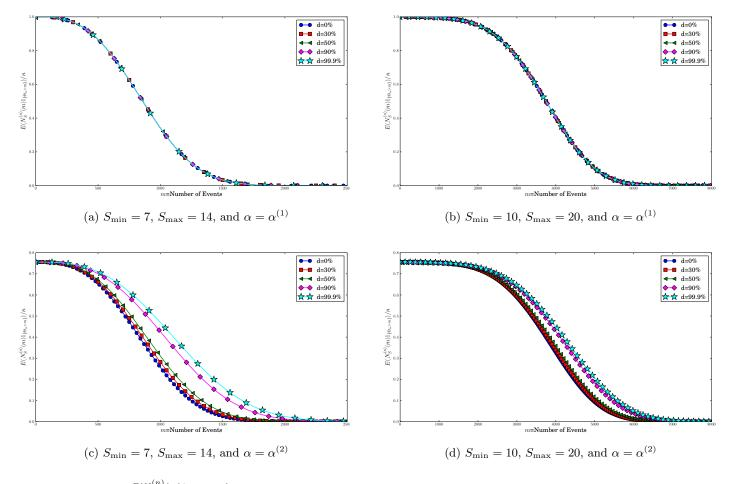


Figure 4: $\frac{E(N_S^{(n)}(m)1_{\{\Theta_n>m\}})}{n}$ as a function of m and d. All these experiments are run with n=4097 clusters

significant. Indeed, as clusters start from a failure-prone state, this helps the adversary in reaching more quickly an attacked state, and thus in preventing topological changes from occurring.

Figure 4 depicts the expected proportion of safe clusters after the m-th transition for a large number of clusters (n = 4096), for a sojourn time d varying from 0% to 99.9%, and for both initial distributions α . Let us observe first that when $\alpha = \alpha^{(1)}$ (cf. Figures 4(a)) and 4(b)), the expected proportion of safe clusters is very high, even for very large values of d. This result combined with the previous observed ones confirms the impact of the join and leave operations on the incapability of the adversary to attack clusters before the first topological change. Indeed, additional graphs (not shown here for space reasons) show that the expected proportion of attacked clusters is very close to 0% which is validated by the relation $\frac{E(N_S^{(n)}(m)1_{\{\Theta_n > m\}})}{n}$ + $\frac{E(N_A^{(n)}(m)1_{\{\Theta_n>m\}})}{n}=\mathbb{P}\{\Theta_n>m\}.$ Now, when clusters start in a failure-prone state, i.e., $\alpha = \alpha^{(2)}$, Figures 4(c) and 4(d) first show that the initial proportion of safe clusters is equal to 75% (which is in accordance with the initial proportion μ of malicious nodes in the system). Second, if we compare the curves got with $\alpha = \alpha^{(1)}$ and with $\alpha = \alpha^{(2)}$ in presence of a very low induced churn (i.e., $d \ge 90\%$), then we observe that for a given m, the expected proportion of safe clusters is larger when the system starts from a failure-prone environment $(i.e., \alpha = \alpha^{(2)})$ than when it starts from a failure-free one. While first intriguing, this result is explained by the fact that the population of malicious nodes is initially larger and as none of the leave events requested for them give rise to the corresponding leave operations, a larger number of events need to be triggered before the first cluster splits or merges. This is a very interesting result as it says that combining robust operations with a very low amount of induced churn is sufficient to keep the clusters in a safe state despite the presence of a large proportion of malicious nodes. Finally, and similarly to Figure 3, increasing Δ (as shown in Figures 4(b) and 4(d)) augments significantly the time before the first split or merge operation occurs.

6. CONCLUSION

In this paper we have investigated the power of malicious nodes in their capability to subvert large scale dynamic systems. Given an adversarial objective, here maximizing the whole subset of the identifier space malicious nodes succeed in taking control over, we have analytically evaluated the time (in terms of join and leave triggered events) it takes for the adversary to corrupt part of the system prior to the first topological event. Significance of such an analysis was to determine whether robust operations are capable to prevent pollution from propagating to new clusters, which would ineluctably lead to the progressive subversion of the system. Restricting the analysis to the occurrence of the first topological operation is justified by the fact that topological events occurs rarely (i.e., they require a lot of join and leave operations). It is also sufficient to accurately analyze the behavior of the system as by construction of the proposed robust operations, the adversary has no incentive to provoke the triggering of topological operations. Results of the analysis are extremely positive. First they show that by simply increasing the difference between the core and the spare sets, the time that elapses before the first topological operations is significantly augmented. Second they demonstrate that pushing nodes to random positions in the system, even very infrequently, splits adversarial coalitions. Finally, they show that even when the adversary has succeeded in attacking a cluster, the adversary is incentivized to keep their density low. Thus, pollution cannot propagate to safe clusters in their vicinity.

As a future work, we intend to extend the proposed analysis by considering any kind of graphs, imposing solely that the graph formed by correct nodes is connected. One of the issues that we will have to address is the construction of a uniform node sampling algorithm that guarantees that any correct node in the graph has an equal probability to appear in any routing table of any other correct node. The presence of an omniscient adversary makes the issue challenging essentially because such an algorithm cannot rely anymore on the uniform distribution of node identifiers.

7. REFERENCES

- [1] M. Castro, P. Druschel, A. Ganesh, A. Rowstron, and D. S. Wallach. Secure routing for structured peer-to-peer overlay networks. In *Proceedings of the* Symposium on Operating Systems Design and Implementation (OSDI), 2002.
- [2] A. Singh, T. Ngan, P. Drushel, and D. Wallach. Eclipse attacks on overlay networks: Threats and defenses. In *Proceedings of the Conference on Computer Communications (INFOCOM)*, 2006.
- [3] M. Srivatsa and L. Liu. Vulnerabilities and security threats in structured peer-to-peer systems: A quantitative analysis. In *Proceedings of the 20th Annual Computer Security Applications Conference (ACSAC)*, 2004.
- [4] N. Naoumov and K. W. Ross. Exploiting p2p systems for DDoS attacks. In Proceedings of the International Conference on Scalable Information Systems (Infoscale), 2006.
- [5] S. Ratnasamy, P. Francis, M. Handley, R. Karp, and S. Shenker. A scalable content-addressable network. In Proceedings of the ACM SIGCOMM, 2001.
- [6] I. Stoica, D. Liben-Nowell, R. Morris, D. Karger, F. Dabek, M. F. Kaashoek, and H. Balakrishnan. Chord: A scalable peer-to-peer lookup service for internet applications. In *Proceedings of the ACM SIGCOMM*, 2001.
- [7] P. Druschel and A. Rowstron. Past: A large-scale, persistent peer-to-peer storage utility. In *Proceedings* of the Workshop on Hot Topics in Operating Systems (HotOS), 2001.

- [8] E. Sit and R. Morris. Security considerations for peer-to-peer distributed hash tables. In *Proceedings of* the International Workshop on Peer-to-Peer Systems (IPTPS), 2002.
- [9] A. Fiat, J. Saia, and M. Young. Making chord robust to Byzantine attacks. In *Proceedings of the Annual European Symposium on Algorithms (AESA)*, 2005.
- [10] E. Anceaume, F. Brasileiro, R. Ludinard, and A. Ravoaja. PeerCube: an hypercube-based p2p overlay robust against collusion and churn. In Proceedings of the International Conference on Self-Adaptive and Self-Organizing Systems (SASO), 2008.
- [11] K. Hildrum and J. Kubiatowicz. Asymptotically efficient approaches to fault-tolerance in peer-to-peer networks. In *Proceedings of the International* Symposium on Distributed Computing (DISC), 2003.
- [12] B. Awerbuch and C. Scheideler. Towards scalable and robust overay networks. In *Proceedings of the International Workshop on Peer-to-Peer Systems* (IPTPS), 2007.
- [13] E. Anceaume, R. Ludinard, B. Sericola, and F. Tronel. Performance analysis of large scale peer-to-peer overlays using markov chains. In *Proceedings of the* 41st IEEE/IFIP International Conference on Dependable Systems and Networks (DSN), 2011.
- [14] B. Awerbuch and C. Scheideler. Group spreading: A protocol for provably secure distributed name service. In Proceedings of the 31rst International Colloquium on Automata, Languages and Programming (ICALP), 2004.
- [15] P. B. Godfrey, S. Shenker, and I. Stoica. Minimizing churn in distributed systems. In *Proceedings of the* ACM SIGCOMM, 2006.
- [16] J. Douceur. The sybil attack. In Proceedings of the International Workshop on Peer-to-Peer Systems (IPTPS), 2002.
- [17] L. Lamport, R. Shostak, and M. Pease. The Byzantine generals problem. ACM Transactions on Programming Languages and Systems, 4, 1982.
- [18] E. Anceaume, F. Castella, R. Ludinard, and B. Sericola. Markov chains competing for transitions: Application to large scale distributed systems. *Methodology & Computing in Applied Probability*, 2011. DOI: 10.1007/s11009-011-9239-6.
- [19] M. Luby. Lt codes. In Proceedings of the 43rd IEEE Annual Symposium on Foundations of Computer Science, 2002.
- [20] P. Maymounkov. Online codes. Research Report TR2002-833, New York University, 2002.
- [21] A. Shokrollahi. Raptor codes. IEEE/ACM Transactions on Networking, pages 2551–2567, 2006.